# MOBILITY DESKTOP



## Mobility Desktop in 2020 offers a new look and feel with enhancements and feature updates.

## New Multi-XSP/Multi-Server Sign In

If login regions for multi-XSP/multi-servers are enabled, **options** are provided to select your region/server from the drop-down menu during the initial login, then just click Save and sign in with your credentials and you're up and running.



- ❖ Select Momentum Server 2 if your organization's account ID starts with 3900...
- \* Select Momentum Server 1 if your organization's account ID starts with any other numeric combination

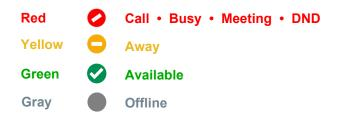
 Contact your organization's System Administrator for assistance if you are unsure which option to select

## **Updated Look and Feel**

Powerful communications tools in a clean, elegant, and user-friendly interface that sits on your desktop and keeps you connected and informed.

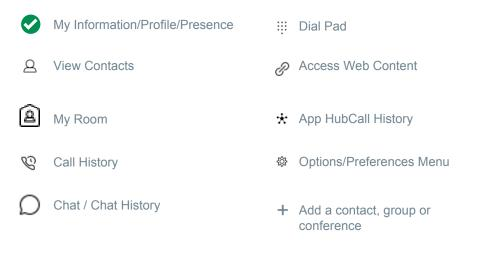
#### Streamlined Presence Icons

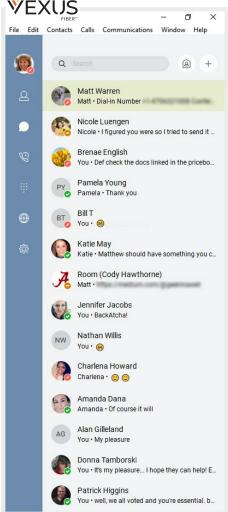
Simplified and color-coded presence icons display contact availability.

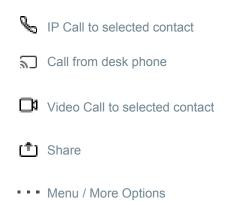


### Improved Feature and Menu Icons

New clean and clear Icons for tools and features.







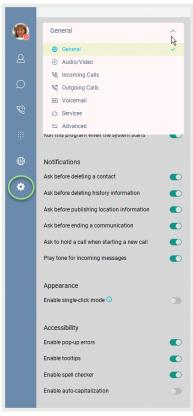
## **MOBILITY DESKTOP**



## Simplified Mobility Management Tools

Easy access to manage your profile, your contacts, and optimize your display.





#### **Modern Communication and Collaboration Tools**

Mobility is perfect for scheduled or ad hoc collaborations with your contacts so you can get things done.

Everything you need to communicate and collaborate effectively is available at the click of a button using Chat and My Room.

Invite contacts to collaborate via:

- Private 1-1 Chat
- Private Group Chat
- Public My Room Chat

Use Mobility Chat or My Room to:

- Send Instant Messages
- Call Available Contacts
- Share Desktop Views
- Share Files (chat only)
- Stay Connected...

